
BORAL PLASTERBOARD AUSTRALIA

Pinkenba Analyst and Investor Visit, May 2012





AGENDA – FRIDAY 4 MAY 2012



Welcome Mark Selway

Plasterboard Australia Overview
 Ross Batstone

Safety Briefing, Plant and LEAN overview Andrew Pittle

- Tour of production facilities
- Lunch and discussion

BORAL PLASTERBOARD AUSTRALIA

Pinkenba Analyst and Investor Visit, May 2012





Boral Building Products Australia

BORAL BUILDING PRODUCTS AUSTRALIA BUSINESS IS HIGHLY LEVERAGED TO NEW HOUSING CONSTRUCTION



Boral Building Products – Australian businesses

(A\$m)	1H FY10	2H FY10	1H FY11	2H FY11	1H FY12
Revenue	608	598	624	526	530
EBITDA	67	74	73	49	49
EBIT	37	46	46	22	22

Revenue (A\$m)	1H FY12	1H FY11	Var %
Plasterboard	192	210	(8%)
Clay & Concrete	229	271	(16%)
Timber	109	143	(24%)

- Boral Building Products relies primarily on new housing construction in Australia, including alterations and additions
- Declines in residential construction and reduced government stimulus work has impacted volumes particularly since 2H FY2011
- A streamlined organisational structure has been implemented to maximise the potential of all businesses, particularly Clay & Concrete Products
- The right-sizing of installed brick capacity, improvements in operating efficiency and reduction in overhead costs will provide cost benefits
- Further residential activity declines impacting Building Products performance in 2H FY2012

BORAL BUILDING PRODUCTS

Clay & Concrete Restructuring as announced to the market in February 2012



- We will exit the QLD Roofing business and close the Carole Park plant
- East Coast Masonry has been loss making for the past 5 years
- We will market test the sale of the East Coast Masonry business
- EBIT losses from QLD Masonry and Roofing were \$8m in FY11 and a further \$10m in overhead savings will result from the restructuring
- The Cairns and Mackay operations were successfully divested in early 2012

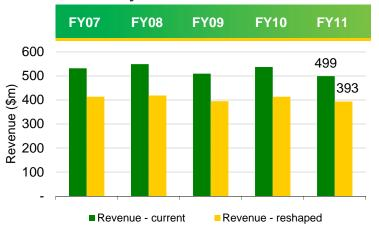
Reorganisation Footprint



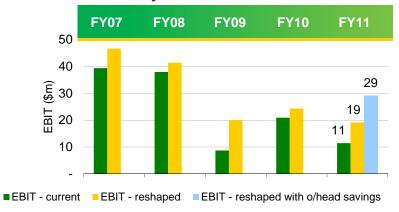
• 6 East Coast Masonry sites : 266 employees

QLD Roofing : 32 employees

Revenue Comparisons Clay & Concrete Products



Profit Comparisons Clay & Concrete Products



THE AUSTRALIAN BUILDING PRODUCTS PORTFOLIO IS UNDERGOING SIGNIFICANT CHANGE



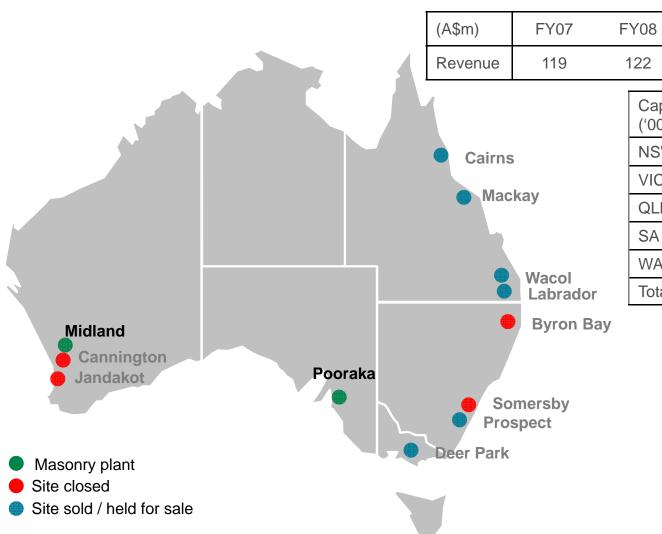
- In June 2011, we closed our Plywood business based at Ipswich (QLD) and our Masonry plant located at Somersby (NSW)
- We have reduced operating brick capacity from 620 to 390 million SBE (37%) over the last
 12 months through permanent plant closure or temporary mothballing:
 - 60 million SBE permanently closed in QLD at Darra (completed June 2011), 65 million SBE mothballed in NSW at Badgerys Creek (completed April 2012) and 105 million SBE mothballed in WA at Middle Swan (completed April 2012)
 - Sales volumes are now greater than operating capacity, to help inventory reduction with LEAN
- We are closing our Roof Tile business in QLD (to be complete June 2012)
- We have sold our Cairns/Mackay based Masonry businesses (completed April 2012)
- We are market testing the sale of our remaining Masonry businesses in QLD, NSW and Victoria (targeting June 2012 for resolution)
- We are streamlining Overhead structures in Clay & Concrete and in Building Products
- When complete these measures are expected to reduce the number of Building Products' employees (excludes Asia) by 800 (28%) from a total of 2,880 in January 2011

BORAL MASONRY – CAPACITY TO BE REDUCED BY 70%



FY11

124



Capacity ('000 tonnes)	Previous	Post sale / closures		
NSW	252	0		
VIC	120	0		
QLD	315	0		
SA	122	122		
WA	170	170		
Total	979	292		

FY10

121

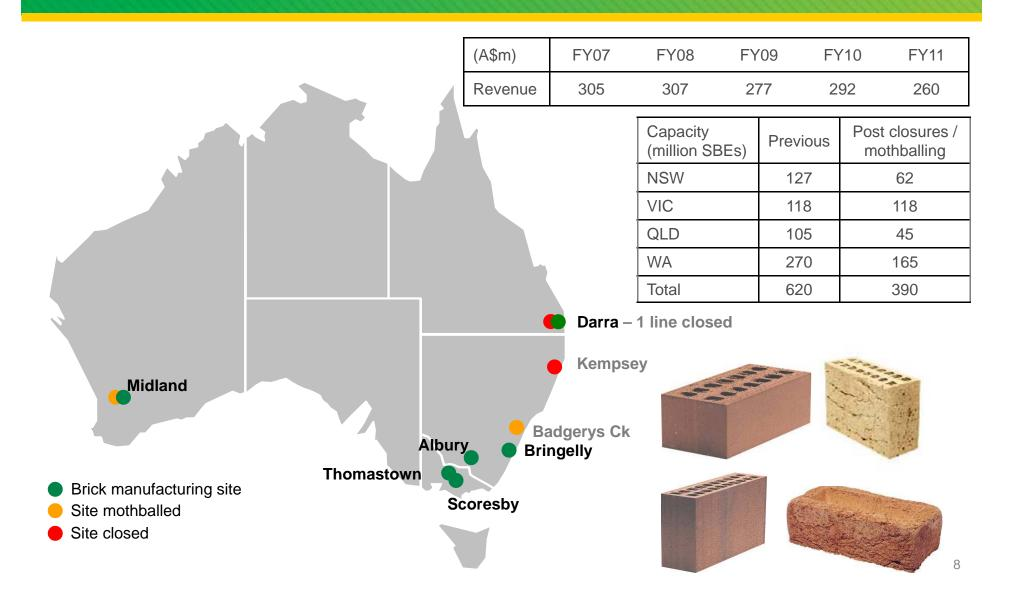
FY09

114



BORAL BRICKS – CAPACITY REDUCED BY 37%



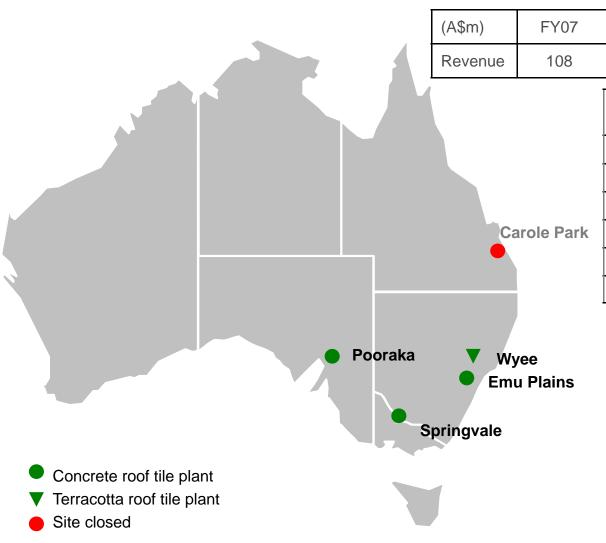


BORAL ROOFING – CAPACITY REDUCED BY 21%



FY11

115



Capacity (million tiles)	Previous	Post closure		
NSW – Terracotta	17.2	17.2		
NSW – Concrete	26.0	26.0		
VIC – Concrete	21.0	21.0		
QLD – Concrete	22.0	0		
SA – Concrete	16.6	16.6		
Total	102.8	80.8		

FY10

124

FY09

119

FY08

120



Wyee Terracotta Plant

WE HAD FORECAST 136,000 COMMENCEMENTS FOR THE YEAR ENDING JUNE 2012 – BEFORE Q3 RAIN IMPACTED



Australian Dwelling Commencements



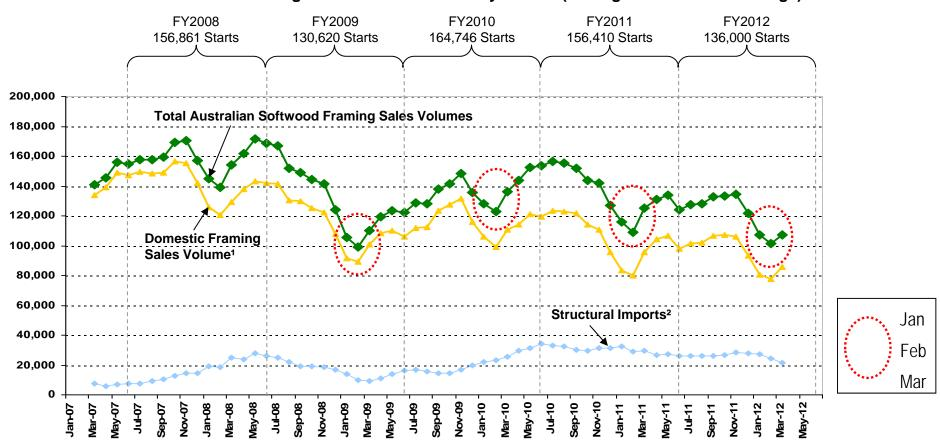
Equates to 63.5k 2H starts which is:

- 26% below 2H FY10
- 15% below 2H FY11
- 4th lowest 2H in 30 years
- Rain has impacted actual east coast starts and the timing of materials usage
- WA and SA are weaker than we had expected

THE LOW LEVEL OF STRUCTURAL SOFTWOOD FRAMING SALES EVIDENCES WEAK NEW HOUSE CONSTRUCTION



Australian Softwood Framing Timber Sales Volumes by Source (Rolling Three Months Average)



¹ Source: Domestic Framing Sales from Industry sales data compiled by the Australian Forests Products Association using untreated Structural softwood products less than 120mm in width and Treated H2F Structural Sales

² Source: ABS import statistics for structural softwood imports from Europe and USA

TODAY MOST DRIVERS OF NEW DWELLING VOLUMES LOOK TO BE UNFAVOURABLE

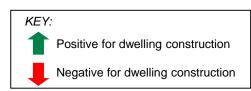


Broad Economic Impacts

- A range of factors, including Europe, rising energy costs, employment prospects outside of resources, interest rates and uncertainty with the carbon tax, seem to be weighing against confidence to spend
- Purchasing power of "gen Y"

Long Term (Underlying) Demand

- Continued strong population growth
- Dwelling stock deficiency levels (NSW the main area of undersupply, but also QLD and WA)
- Impact of "fly in, fly out" workforces?



Short Term Demand

- Affordability and the confidence to buy a new dwelling or to renovate
- Relative price point of new and existing dwellings and the perception prices may fall
- Withdrawal of stimulus programs

Supply Issues

- Supply of adequate affordable land (where people want to live)
- Government charges and infrastructure levies that are biased against new developments
- Tight funding, particularly for Developers
- Skilled trades shortages and higher costs with new regulations and the carbon tax









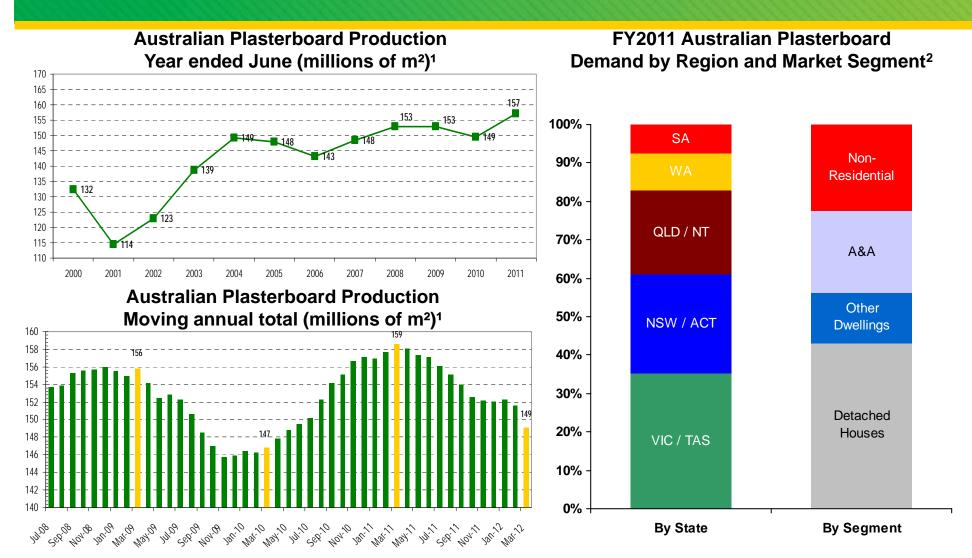




NEW DWELLINGS CONSTRUCTION IS A KEY DRIVER OF AUSTRALIAN PLASTERBOARD DEMAND



13



¹ Source: ABS 8301.0

² Source: Boral estimate

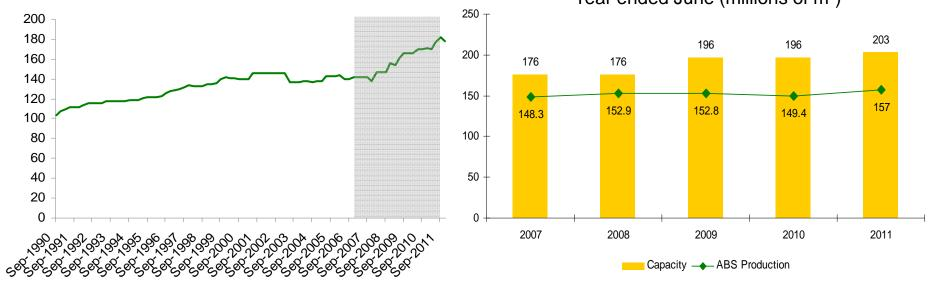
PRICING HAS IMPROVED CONSISTENTLY SINCE 2007, DESPITE FLAT VOLUMES AND CAPACITY INCREASES



Plasterboard Producer Price Index¹

Plasterboard Production Versus Industry Capacity²

Year ended June (millions of m²)



Current Industry Plasterboard Capacity (millions of m²)

	QLD	NSW	VIC	WA	Total
Boral	40	18	28		86
CSR	20	21	28	7	76
Knauf		18	17		35
BGC				13	13
Total	60	57	73	20	210

¹ ABS 6427.0 Table 11

² Production: ABS 8301.0; Capacity: Boral estimates

UNIT PRODUCTION COSTS ARE ADVERSELY IMPACTED AS OUTPUT FALLS, BECAUSE OF THE IMPACT OF FIXED COSTS

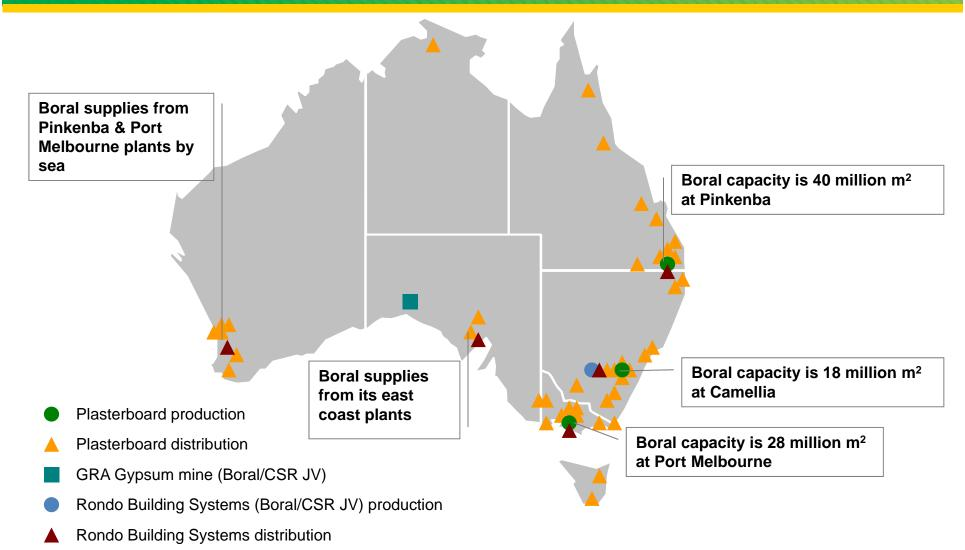


Typical Unit Production Cost Breakdown Index 10mm Recessed Edge Plasterboard Product

	48 weeks p.a., 7 days per week, 24 hours per day	48 weeks p.a., 5 days per week, 24 hours per day	48 weeks p.a., 5 days per week, 16 hours per day
Materials	51	51	51
Energy	11	11	11
Total Variable Cost	62	62	62
People	18	17	18
Other Cash	12	18	25
Depreciation	8	10	15
Total Fixed Cost	38	45	58
Total Cost	100	107	120

BORAL IS THE LEADING INTEGRATED PLASTERBOARD SUPPLIER





Boral Plasterboard Australia

PINKENBA PLANT, QUEENSLAND – RECEIVES GYPSUM DIRECTLY FROM SHIP – CLOSE TO MAJOR ROADS





Boral Plasterboard Australia

CAMELLIA PLANT, NSW – WELL LOCATED TO SERVICE NSW AND ACT MARKETS





Boral Plasterboard Australia

PORT MELBOURNE PLANT, VICTORIA – RECEIVES GYPSUM DIRECTLY FROM SHIP – CLOSE TO MAJOR ROADS





PORT MELBOURNE PLANT - WET COMMISSIONING IS WELL UNDERWAY - WILL RAMP TO RATED CAPACITY QUICKLY



Port Melbourne upgrade status

- Wet commissioning underway
- Experienced team from Pinkenba assisting with start-up



The new gypsum receiving/conveying system over Lorimer Street



The new 40,000 tonnes gypsum store



The new gypsum receiving system hopper at Wharf 26

NEW PLANTS IN QLD AND VICTORIA GIVE BORAL LOW PRODUCTION COSTS



Major Cost Advantages at New Plants

Gypsum

- Direct gypsum delivery to wharf eliminates cartage costs
- Self-unloading ships reduce discharge time

Energy

New mills and dryers reduce energy use

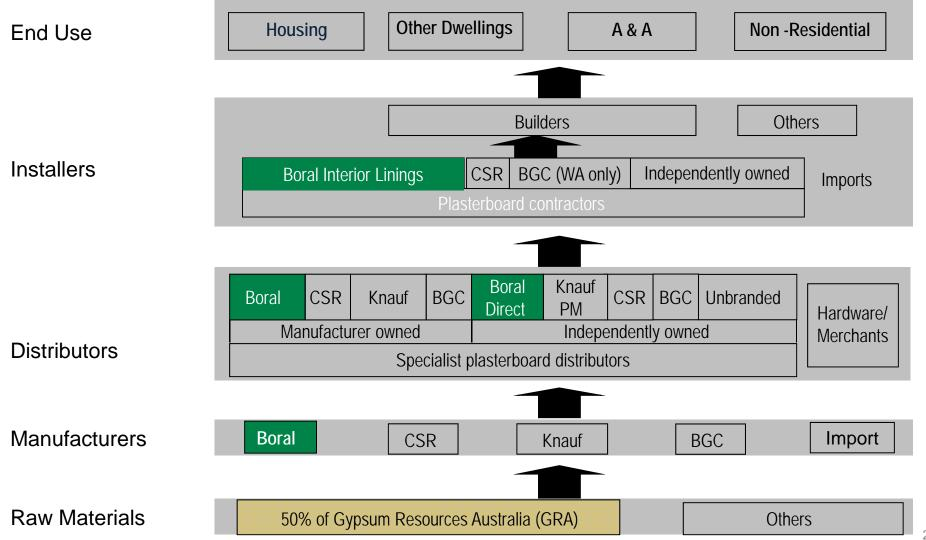
Sustainability

- No gypsum trucks on-road
- Enclosed gypsum storage
- Low processing energy
- Water harvesting (Pinkenba only)



BORAL OPERATES THROUGHOUT THE PLASTERBOARD SUPPLY CHAIN AND SERVICES ALL END USER SEGMENTS





A KEY FOCUS IS THE DESIGN/SUPPLY OF SUSTAINABLE, APPLICATION SPECIFIC BUILDING SYSTEMS





Partiwall®

Separating walls for attached dwellings




Fire rated external walls for residential and commercial buildings



Multiframe™

Complete Timber framed solution for low rise apartment buildings




Fireclad®

Fire rated external walls for industrial buildings



IntRwall®

Separating walls for high rise apartment buildings





Firewall®


Separating walls for industrial buildings

WE ALSO PACKAGE OUR OFFERS FOR SPECIFIC MARKET SEGMENTS









THE OUTLOOK FOR PLASTERBOARD GROWTH IS POSITIVE



Attractive characteristics

- Flexibility in design
- Lightweight
- Strong environmental credentials
- Naturally fire resistant

Low substitution risk

- Low material cost
- Short installation times
- Ease of fixing (lower skilled trade)

Innovative solutions

- High performance boards for speciality needs
 - Fire, acoustic, impact
- Systems solutions have created new categories
 - Multi-residential partitions

Continued global demand growth

- Demand in emerging markets increases with adoption of modern building methods
- Continued innovation should increase penetration in existing markets

PLASTERBOARD LINING SYSTEMS HAVE UNIQUE BENEFITS WHICH HAVE HELPED TO DRIVE ADOPTION





Lightweight

- Reduced building mass reduced foundation costs
- Lower thermal mass



Flexibility and Performance

- Ease of reconfiguration and repair
- Naturally fire resistant
- Various design solutions for specific requirements (fire, acoustic, wet area, impact etc.)



Education systems

Increased Adoption



Environment

- Low embodied and lifecycle energy
- Recyclable
- Can be manufactured from recycled inputs
- Proven safe to use



EchoSTOP ceiling panels

THE INTEGRATION OF BORAL GYPSUM ASIA (BGA) IS PROCEEDING TO PLAN – SYNERGIES ARE SUBSTANTIAL



- Boral is now the leading Asia Pacific plasterboard wall and ceilings solution supplier (and a leading global player) with:
 - Plasterboard plants in Australia, China, India, Indonesia, Malaysia, South Korea, Thailand, and Vietnam (533 million m² of capacity with a further 120 million m² either under construction or planned)
 - Plasterboard ceiling tile plants in China, Indonesia, Malaysia, South Korea, Thailand and Vietnam
 - Metal stud and track plants in China, India, Indonesia, Philippines, Thailand and Vietnam
 - Jointing compounds and building plaster plants in Australia, China, Indonesia, Malaysia, South Korea and Thailand

Best Practices

 Working actively with our Asian operations to share manufacturing, engineering, product range/quality and customer service best practices

Procurement

- Leveraging increased scale for purchasing raw materials
- Working to increase lower cost Asian sourcing

Network

 Investigating potential to leverage regional manufacturing footprint and to grow innovation and system penetration

